LIVEPERSON

Fourth Quarter 2017

Supplemental Earnings Call Slides

Safe Harbor Provision

Statements in this presentation regarding LivePerson that are not historical facts are forward-looking statements and are subject to risks and uncertainties that could cause actual future events or results to differ materially from such statements. Any such forward-looking statements, including but not limited to financial guidance, are made pursuant to the safe harbor provisions of the Private Securities Litigation Reform Act of 1995. It is routine for our internal projections and expectations to change as the quarter and year progress, and therefore it should be clearly understood that the internal projections and beliefs upon which we base our expectations may change. Although these expectations may change, we are under no obligation to inform you if they do. Actual events or results may differ materially from those contained in the projections or forward-looking statements. Some of the factors that could cause actual results to differ materially from the forward-looking statements contained herein include, without limitation: potential fluctuations in our guarterly revenue and operating results; competition in the market for digital engagement technology; our ability to retain existing clients and attract new clients; potential adverse impact due to foreign currency exchange rate fluctuations; privacy concerns relating to the Internet that could result in new legislation or negative public perception; risks related to new regulatory or other legal requirements that could materially impact our business; our ability to effectively operate on mobile devices; failures or security breaches in our services, those of our third party providers, or in the websites of our customers; risks related to industry-specific regulation and unfavorable industry-specific laws, regulations or interpretive positions; the adverse effect that the global economic downturn may have on our business and results of operations; economic conditions and regulatory changes caused by the United Kingdom's likely exit from the European Union; our ability to retain key personnel, attract new personnel and to manage staff attrition; risks related to the ability to successfully integrate past or potential future acquisitions; additional regulatory requirements, tax liabilities, currency exchange rate fluctuations and other risks as we expand internationally and/or as we expand into direct-to-consumer services; risks related to the regulation or possible misappropriation of personal information belonging to our customers' Internet users; potential failure to meeting service level commitments to certain customers; technology systems beyond our control and technology-related defects that could disrupt the LivePerson services; risks related to protecting our intellectual property rights or potential infringement of the intellectual property rights of third parties; legal liability and/or negative publicity for the services provided to consumers via our technology platforms; errors, failures or "bugs" in our products may be difficult to correct; increased allowances for doubtful accounts as a result of an increasing amount of receivables due from customers with greater credit risk; payment-related risks; delays in our implementation cycles; impairments to goodwill that result in significant charges to earnings; risks associated with the recent volatility in the capital markets; our ability to secure additional financing to execute our business strategy; our ability to license necessary third party software for use in our products and services, and our ability to successfully integrate third party software; our ability to maintain our reputation; risks related to our recognition of revenue from subscriptions; our lengthy sales cycles; risks related to our operations in Israel, and the civil and political unrest in that region; changes in accounting principles generally accepted in the United States; risks associated with our current or any future stock repurchase programs, including whether such programs will enhance long-term stockholder value, and whether such stock repurchases could increase the volatility of the price of our common stock and diminish our cash reserves; natural catastrophic events and interruption to our business by man-made problems; the high volatility of our stock price; and risks related to our common stock being traded on more than one securities exchange. This list is intended to identify only certain of the principal factors that could cause actual results to differ from those discussed in the forward-looking statements. Readers are referred to the reports and documents filed from time to time by us with the Securities and Exchange Commission for a discussion of these and other important factors that could cause actual results to differ from those discussed in forward-looking statements.

💭 LIVEPERSON

270 BIL

customer service calls each year

85%

of callers are put on hold

67%

hang up



feel unhelped

Under Armour Inside Kevin lank's Billion-Dollar Bet on Tech PAGE 28

businesses.

customers talking to one anoth

because it's a bitch seaso

liked the chat canal

able to conn

suppor

DISRUPTER Killing the 800 Number

IND FOR

LivePerson's web chat lets companies reach out to their customers online As told to LIZ WELCH

ROMERT LOCASCIO STARTED SUITING the Internet en locasco starte summis une internet 1953 he chought, "This is awesone internet and a summission the summission of the 1993, he thought, this is awasome-are the people's they were chatting 800 numbers owned that role LoCasclo thought that offering in comparies a char platform would let them better manage in s550 million and 1.000 employees in eight countries giving in to LoCasclo's theory that no one wants to be put on hold. In forum's with one another but there was a connection between consumers and compare was a connection things concerning things are connected with the concerning things are connected with the concerning the context of connection between consumers and comba-nies that were selling things or services online. The Web's Next Wave Everyone chought the internet digitized the relationship between brand and with cheaper implementation, so we

Consumer, But tyber they consumerate contained the when the contained the contain Teaching and a state of the world is code; the way the world is code; the world is code; the retiding the way the work is tools, it is the internet's third wave bought it in late 2000, restructured The first was organizing the world's bougan and noved all our customers onto that information through search -i.e. and more an our customers into the platform and our tech operations to Google The second wave concecting Platform and our recompension Israel That saved the company people with people, so Facebook The third is how we connect with When you're on a website picking When youreon a wessite pickin up the phone to make a call is a very ip the production makes with the state of th My first idea, in 1005 was for disconnected experiences back in the late '90s, you had to log off because of companies to bring their customers together in a community. Charpoons existent online but the business application did not Xerox was my diputation and not store water of the second and not store within a couple of acontos chere sulo entre acontos como con acontos chere sulo "We dont wantom

to call

dial-up internet. Even today; 90 percent of interactions come through voice. A credit card or any h has an 800 m

CUTTING CORDS

Americans make more Americans make more than a quarter trillion 1-800 calls a year and don't have a very good time of it. Letting go of the phone is not a hard call.

Consumers Already Prefer Messaging

They prefer the freedom of messaging over being tied to a phone call



The average **Millennial** exchanges an average of **67 text messages per day**. BUSINESS INSIDER

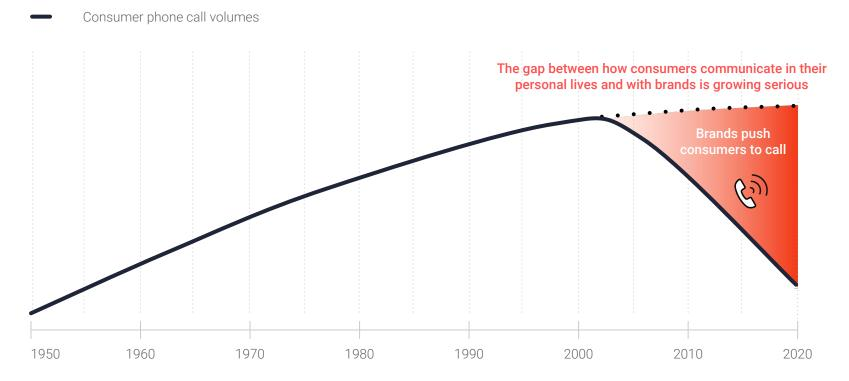
Americans now spend around **5 times longer** in messaging apps each day than on voice calls. nielsen

WhatsApp and Facebook Messenger alone carry **22 trillion messages per year**. **facebook**



There is a Growing Gap in Customer Care

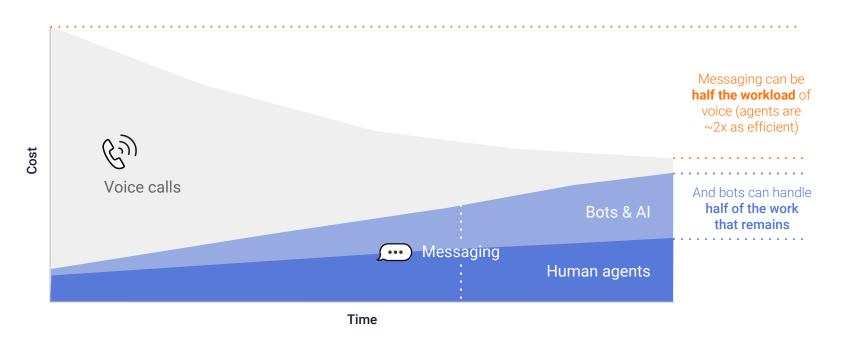
Consumers have moved on from voice, but laggard brands push calls



LivePerson Proprietary & Confidential Information. © 2017 LivePerson, Inc. All Rights Reserved.

The Future is Mobile Messaging

Preferred by consumers And up to 4 times as efficient as legacy voice channels

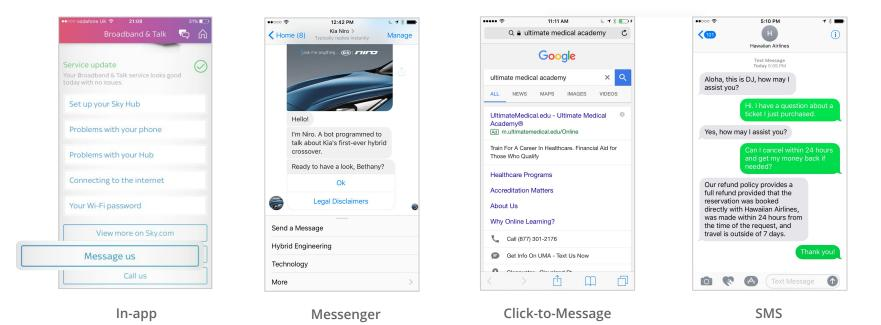


LivePerson Proprietary & Confidential Information. © 2017 LivePerson, Inc. All Rights Reserved.

LiveEngage Messaging Hub

In-App, Messenger, Google, SMS, and More to Come

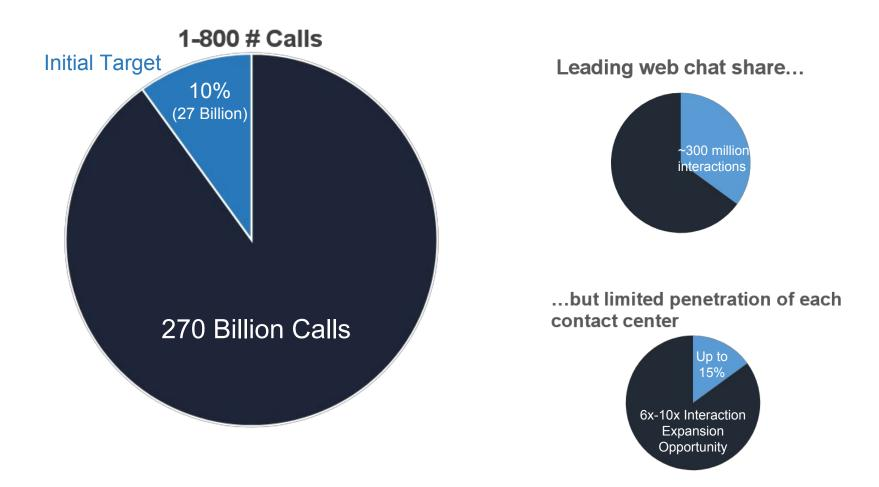
Consumers message their favorite brands whenever it suits them. In their pockets, 24-7.



*LivePerson Proprietary & Confidential Information. © 2017 LivePerson, Inc. All Rights Reserved

TAM of 270 Billion Conversations

A Transformative Opportunity for Customer Care and LivePerson



Recent Highlights

- Strong end to 2017 and solid start to 2018:
 - Exceeds Q4 revenue guidance, growing sequentially and year over year
 - Record contract signings in Q4 led by mobile messaging deals
 - Largest contract in our history; will exceed \$20 million over its lifetime
 - Signs expanded, strategic agreement in Q1 with Sky, a leading U.K. telco
- Guides for accelerated revenue growth and improving profitability in 2018:
 - Targets return to double-digit revenue growth at midpoint of 2018 range
 - Targets 17% improvement in both pre-tax loss and adjusted EBITDA at midpoint of 2018 guidance ranges
- Attracts top talent from across the industry to deliver on strategy and vision:
 - Hires Global CTO from Amazon.com, former Global Head of Alexa OS
 - Concludes CFO search, adding seasoned executive with broad tech experience
 - Expert AI developer team from BotCentral, and previously at Apple, join LPSN
- Leading indicators support growth trajectory:
 - Dollar retention rate, ARPU and mobile adoption at highest rates of the year
 - Customers on messaging strongly outperforming the base



LiveEngage Leading Indicators

LiveEngage Trend	1Q:17	2Q:17	3Q:17	4Q:17
\$ Retention Rate*	100%+	100%+	100%+	100%+
Full Service Brands with > 1 Interaction Type	~30%	~30%	~33%	~ 34%
Interactions on Mobile	~35%	~35%	~40%	> 40%
Same-Customer YoY Usage Growth	> 10%	> 10%	> 10%	> 10%
Trailing Twelve Month ARPU	~ \$200K	~ \$205K	> \$215K	>\$220K

*Note: Dollar retention rate measures the % of revenue retained at quarter end from full service customers that were either on LiveEngage or with LivePerson, respectively, at quarter end in the year ago period.

*Note: ARPU is a measure of the average revenue per enterprise and midmarket customer over the trailing-twelve months.



Select Pro-Forma Guidance Measures¹

	1Q:18 Guidance	2018 Guidance	2017 Actuals
Revenue	\$56.75 - \$57.75	\$237.0 - \$243.0	\$218.9
Gross Margin	~75.0%	~ 76.0%	~ 73.4%
GAAP Net Loss	\$(7.4) - \$(6.4)	\$(20.3) - \$(16.7)	\$(18.2)
Adjusted EBITDA	\$3.5 - \$4.0	\$20.0 - \$23.0	\$18.4
Adjusted EBITDA Margin	6.2% - 6.9%	8.4% - 9.5%	8.4%

- Target return to double-digit growth at midpoint of 2018 revenue guidance
- Continued leverage of COGS and G&A to fund S&M and R&D growth engines
- Growth engines include customer summits, new logo hunters, channels and partnerships, robust product roadmap (messaging, Bots and AI) and globalization of R&D
- Target 17% growth in adjusted EBITDA at midpoint of guidance; exit year at double-digit margin
- 2017 GAAP net loss includes approximately \$6.0 million of projected non-recurring legal fees

¹Notes: Dollar amounts in millions. Adjusted EBITDA is a Non-GAAP financial measure. For a reconciliation of Adjusted EBITDA to net income (loss) please see slide 12. For detailed current financial expectations, please see our Press Release issued on February 20, 2018.

💭 LIVE PERSON

Non-GAAP Adjusted EBITDA Reconciliation¹

Guidance	1Q:18E	2018E
GAAP net loss	\$(7.4) - \$(6.4)	\$(20.3) - \$(16.7)
Depreciation & amortization	\$4.1	\$17.7
Stock-based compensation	\$1.8	\$12.5
Non-recurring charges	~\$1.5	~\$6.0
Provision for taxes	\$3.4 - \$3.1	\$4.2 - \$3.6
Other Income	\$0.0	\$0.0
Adjusted EBITDA	\$3.5 - \$4.0	\$20.0 – \$23.0

¹Notes: Dollar amounts in millions. Certain items may not total due to rounding. Adjusted EBITDA is a Non-GAAP financial measure. Adjusted EBITDA excludes provision for (benefit from) income taxes, other (income)/expense, net, depreciation and amortization, stock-based compensation, restructuring costs, acquisition costs and other non-recurring charges. The presentation of this financial information is not intended to be considered in isolation or as a substitute for, or superior to, the financial information prepared and presented in accordance with U.S. GAAP. For detailed current financial expectations, please see our Press Release issued on February 20, 2018.

🔅 LIVE PERSON

Change to Presentation of Non-GAAP Measures

Updated calculation methodology

•					
Non-GAAP Calculation Methodology	1Q:16	2Q:16	3Q:16	4Q:16	2016
Pre-tax loss	\$(2.1)	\$(6.5)	\$(2.7)	\$(8.7)	\$(19.9)
Non-recurring, restructuring & non-cash expenses	4.3	7.1	4.5	11.0	26.9
Adjusted pre-tax income	2.2	0.7	1.8	2.3	7.0
Non-GAAP tax effect (@ 35%)	(0.8)	(0.2)	(0.6)	(0.8)	(2.5)
Adjusted net income	1.4	0.4	1.2	1.5	4.6
Adjusted net income per Share	\$0.03	\$0.01	\$0.02	\$0.03	\$0.08

Historical calculation methodology

Non-GAAP Calculation Methodology	1Q:16	2Q:16	3Q:16	4Q:16	2016
Net loss	\$(2.7)	\$(7.8)	\$(5.9)	\$(9.6)	\$(25.9)
Non-recurring, restructuring & non-cash expenses	4.3	7.8	4.5	10.9	27.6
Tax effect on non-GAAP add backs (@ 35%)	(1.5)	(2.5)*	(1.6)	(3.8)	(9.4)*
Adjusted net income (loss)	0.1	(2.4)	(2.9)	(2.4)	(7.7)
Adjusted net income (loss) per Share	\$0.00	\$(0.04)	\$(0.05)	\$(0.04)	\$(0.14)

In 2017, we updated the methodology for calculating adjusted net income. Whereas we previously incorporated the GAAP tax rate into our calculation, we now start with GAAP pre-tax profit (loss), add back restructuring, non-recurring and non-cash expenses, and then apply a standardized 35% tax rate. The goal of the revised calculation is to limit the volatility of GAAP tax rate fluctuations and to more closely align non-GAAP taxes with cash taxes.

Notes: Dollars amounts in millions. Certain items may not total due to rounding. *Excludes tax effect on deferred tax asset valuation allowance of \$0.7 million.